

For Presentation to the House Resources Committee

April 2, 2013



Introduction



- 1. 12 key provisions analyzed
- 2. Total fiscal impact under Fall 2012 forecast
- 3. Hypothetical additional production scenarios

Note: presentation assumes an effective date of January 1, 2014 for major provisions.



1. Repeals progressive surcharge



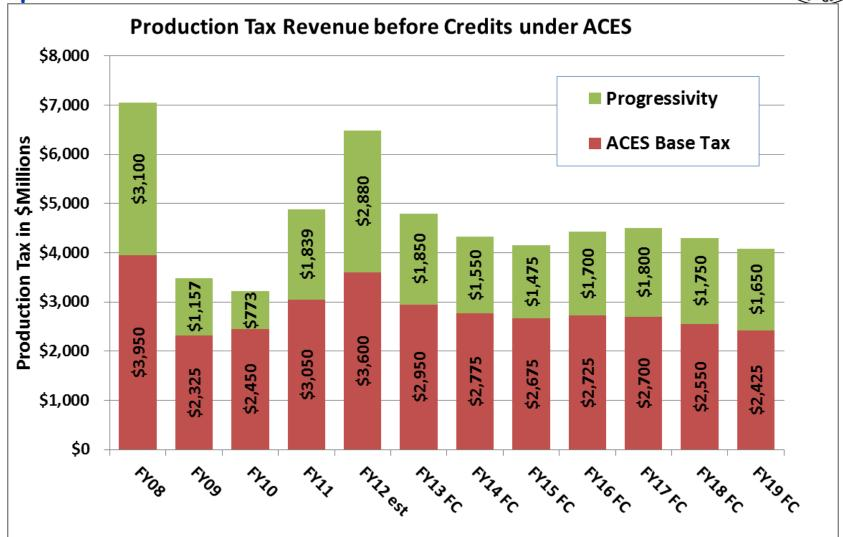
- Progressive surcharge at AS 43.55.011(g) repealed
- Progressive surcharge is an additional tax that is added to base tax
- Progressive surcharge increases tax rate at production tax values of greater than \$30 / barrel
- Progressive surcharge may add up to 50% to the total tax rate at very high prices for a maximum total tax rate of 75%

 Fiscal Impact = varies by fiscal year, up to \$1.8 billion per year under our Fall 2012 forecast



Impact of Progressive Surcharge







2. Increases base production tax rate



- Base tax rate increased to 35% from 25% under ACES
- Base tax rate of 35% applied to production tax value
- The higher base tax rate increases revenue from the base tax
- The higher base tax rate provides greater protection to the state at low oil prices
- Fiscal Impact = varies by fiscal year, up to \$1.1 billion per year under our Fall 2012 forecast



3. Limitations on capital credits



- Production tax credits under AS 43.55.023(a) for qualified capital expenditures are limited to expenditures incurred before January 1, 2014 for the North Slope
- 20% capital credit eliminated for North Slope after 1/1/2014 (replaced with new mechanisms that incentivize production, not spending).
- ACES provisions are unchanged for Cook Inlet and Middle Earth and they retain 20% capital credit
- Since capital credits are taken against liability or refunded, fiscal impact is on both revenue and budget
- Likely fiscal impact is summarized on following slide



Estimated Fiscal Impact for limitations on credits as compared to Fall 2012 Forecast (\$millions)



	FY 2014	FY 2015	FY 2016	FY 2017	FY 2018	FY 2019
NS capital						
credits against						
tax liability	\$300	\$700	\$650	\$550	\$475	\$400
NS capital						
credits for						
refund	\$0	\$150	\$150	\$150	\$150	\$150
Total Fiscal						
Impact	\$300	\$850	\$800	\$700	\$625	\$550

Note: these are positive fiscal impacts.



4. Changes to Net Operating Loss credit



- Companies that incur net losses from oil and gas operations on the North Slope will earn a credit of 35% of those losses, a 10% increase over the 25% credit provided in ACES.
 - Transferable credit.
 - Eligible for refund by the state.
- The revenue impact of this provision is -\$40 million per year over the amount forecasted under ACES



5. Establishes Gross Value Reduction (GVR)



- Concept formerly known as "Gross Revenue Exclusion" or "GRE"
- For qualifying production, excludes 20% of gross value at the point of production before calculating production tax value
- Qualifying production is any of the following:
 - Land was not in a unit on 1/1/2003
 - Produced within a participating area (PA) established after
 December 31, 2011, in a unit formed before 1/1/2003, if
 participating area does not contain a reservoir that had been in a PA established before 12/31/2011
 - Produced from acreage that was added to an existing PA after December 31, 2012.
- Fiscal Impact = Indeterminate, under \$50 million / year under Fall 2012 forecast
- GVR benefit would apply almost entirely to "New Production" which is not currently included in our forecast. The fiscal impact that we are including in the analysis refers only to production in our forecast that is likely to qualify.



6. Eliminates requirement that credits be taken over two years



- Capital credits and Net Operating Loss credits earned had to be split across two years under ACES
- This provision allows credits to be used in the year they were earned
- This provision aligns credit treatment on the North Slope with credit treatment in all other parts of the state
- Fiscal impact is neutral simply shifts a future obligation to FY14.
- \$400 million total obligation shifted to FY14: \$250 million revenue impact; \$150 million operating budget impact



7. Changes funding source for community revenue sharing



- The community revenue sharing fund is amended to allow the legislature to make appropriations from the tax revenue collected under AS 43.20, as opposed to revenue collected under the provision that is proposed to be repealed - AS 43.55.011(g).
- Corporate income tax revenue under AS 43.20 is adequate to provide the maximum annual appropriation of \$60 million or the amount to bring the fund up to \$180 million.
 - Corporate income tax has exceeded \$500 million every year for the last 8 years.
- Zero fiscal impact.



8. Establishes per oil barrel tax credit



- \$5 credit per taxable barrel for oil production subject to GVR.
 - Must be applied against tax liability and cannot cause tax liability to be less than zero
 - Cannot be saved, does not accrue interest, is not transferable
 - Ties credit to production
- Sliding scale for Non-GVR eligible oil production.
 - Scale is progressive on GVPP (wellhead) value per barrel of oil starting at \$8/barrel at wellhead prices up to \$80/barrel down to \$0/barrel at wellhead prices over \$150/barrel
 - Sliding scale is at rate of \$1 credit per \$10 wellhead price
 - Adds a slightly progressive feature to the system
- Likely fiscal impact is summarized on next slide



Estimated Fiscal Impact for \$5 per oil barrel and sliding scale credit* as compared to Fall 2012 Forecast (\$millions)



FY 2014	FY 2015	FY 2016	FY 2017	FY 2018	FY 2019
-\$425	-\$825	-\$775	-\$750	-\$700	-\$675

^{*} At forecast prices the per barrel credit is \$5 on the sliding scale.



9. Creates service industry expenditures credit



- New Corporate Income Tax Credit for oil and gas service companies
- Credit is 10% of qualifying in-state expenditures:
 - Manufacturing of oil and gas equipment
 - Modification of oil and gas equipment
 - For in-state spending only
- Maximum \$10 million per taxpayer per year
- Non-transferable; any amount of the credit that exceeds the taxpayer's liability under AS 43.20 may be carried forward for 5 years.
- Fiscal Impact = Indeterminate, less than \$25 million / year
- Difficult to estimate due to lack of data



10. Interest rate on delinquent taxes changed



- Currently the higher of 5 percentage points above the annual rate of interest charged by the 12th Federal Reserve District or 11 percent.
- Changed to 3 percentage points above the annual rate of interest charged by the 12th Federal Reserve District.
- Change applied to interest charged on delinquent taxes and refunds and assessments for most taxes administered by DOR.
- Fiscal impacts include \$100,000 for DOR accounting system changes.
- Fiscal impact is estimated to be up to -\$25 million per year, increasing over time as more delinquent taxes are calculated under the new interest rates established with this provision.
- Our fiscal impact estimates do not take into account changes in taxpayer behavior as a result of this reduction in interest rate.



11. Removes 3-mile requirement for "Middle Earth" frontier basin credit



Explanation:

- Removes requirement that well be 3 miles from existing well to qualify for credit
- Applies to frontier basin credit in AS 43.55.025(a)(6)
- Credit is 80% of eligible drilling expenditures, up to \$25 million, for first four eligible wells
 - Drilled before July 1, 2016 in qualifying frontier basin
 - Must be a new target pre-approved by DNR
 - Well data shared with DNR
- Credit is transferable
- Cannot take this credit along with NOL credit
- Fiscal Impact already accounted for in Fall 2012 forecast



12. Establishes Competitiveness Review Board



- New state board within DOR
- 9 member board, 1 meeting per year
- Tasked with collecting and evaluating data on oil and gas development, and providing annual report to Legislature on proposed changes to fiscal system
- Fiscal Impact = Estimated at \$180,000 / year
- Not included in Tax fiscal note separate Commissioner's office fiscal note
- Represents costs for travel and use of existing staff

Provisions in HCS CSSB21(RES) and their Estimated Fiscal Impact as compared to Fall 2012 Forecast (\$millions)¹

·	•			• •	-		
Brief Description of Provision	FY 2014	FY 2015	FY 2016	FY 2017	FY 2018	FY 2019	
1. Elimination of progressive portion of tax		-\$1,500	-\$1,700	-\$1,800	-\$1,750	-\$1,650	
2. Base tax rate changed to 35% of production tax value		\$1,075	\$1,100	\$1,075	\$1,025	\$975	
3. Limitation of credits for qualified capital expenditures for North Slope		\$700	\$650	\$550	\$475	\$400	
4. Net operating loss credit rate increased to 35%; are transferable and refundable		Minimal revenue impact - see "Impact on Operating Budget"					
5. Gross value reduction for oil production in new units and new or expanded participating areas		-\$25	-\$25	-\$50	-\$25	-\$50	
6. Provision requiring credits be taken over 2 years eliminated ²	-\$250						
7. Amendment to the community revenue sharing fund		\$0	\$0	\$0	\$0	\$0	
8. Credit of \$5 per taxable barrel / Sliding scale credit per taxable barrel based on oil price		-\$825	-\$775	-\$750	-\$700	-\$675	
9. Credit under AS 43.20 for qualified oil and gas industry expenditures	Indeterminate (possibly up to -\$25 million annually))			
	Indeterminate (possibly up to -\$25 million annually, increasing ov					ing over	
10. Reduced interest rate for late payments and assessments on most taxes		time)					
11. Requirements regarding 3-mile limitation on .025 exploration credits changed for Frontier Basin Credit		\$0	\$0	\$0	\$0	\$0	
	-\$625 to	-\$575 to	-\$750 to	-\$975 to	-\$975 to	-\$1000 to	
Total Revenue Impact	-\$675	-\$625	-\$800	-\$1025	-\$1025	-\$1050	
Impact on Operating Budget of provision requiring credits be taken over 2 years eliminated	-\$150						
Impact on Operating Budget of limitation to Qualified Capital Expenditure credit		\$150	\$150	\$150	\$150	\$150	
Impact on Operating Budget of increase in Net Operating Loss credits		-\$40	-\$40	-\$40	-\$40	-\$40	
Total Fiscal Impact - does not include potential revenue impacts from potential	-\$775 to	-\$465 to	-\$640 to	-\$865 to	-\$865 to	-\$890 to	
increases in production ³	-\$825	-\$515	-\$690	-\$915	-\$915	-\$940	

¹The impacts listed are based on production and prices as forecasted in our Fall 2012 revenue forecast. The forecasted oil prices are between \$109.61 and \$118.29. All data here are estimates; all figures have been rounded to reflect the uncertainty in the estimates.

²Provision 6 above, which eliminates the requirement that credits be taken over 2 years is revenue neutral, and simply shifts the tax liability from future years to FY 2014. The total impact of that provision is \$400 million, with \$250 million taken against tax liability as a revenue impact and \$150 million impacting the operating budget. The total fiscal impact consists of both revenue impacts and operating budget impacts of the bill.

³NOTE: "Total Fiscal Impact" includes best estimates of both revenue and operating budget impacts. Operating budget impact for FY 2014 represents additional refunded credits due to elimination of the provision requiring that credits be taken over 2 years. Operating budget impact for FY 2015 and beyond represents reduction in refunded credits due to limitation of credits for qualified capital expenditures for North Slope. This amount also includes increases in credit refunds paid through the operating budget for the increase in



Production Scenarios



Scenario A:

- New 50 Million barrel field developed by small producer without tax liability
- —Peak production = 10,000 bbls/day
- -Development costs = \$500,000,000
- —Qualifies for GRE and NOL



Production Scenarios



Scenario B:

- Operators of existing units add 4 drill rigs to current plans
- Each rig adds 4,000 bbls/day in new production each year
 - Which each then decline at 15% per year
- Does not qualify for GRE



Production Scenarios



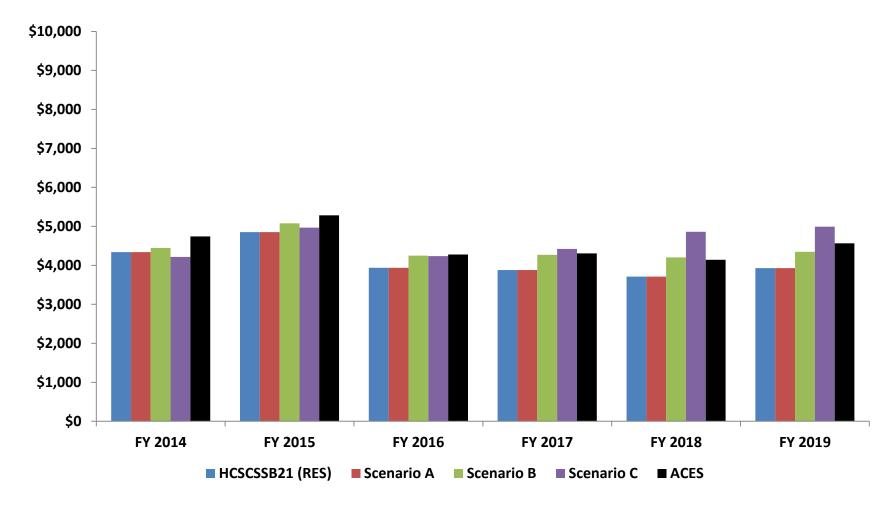
Scenario C:

- Operator of existing legacy unit builds new drill pad
- –Development cost = \$5 billion
- —Adds 15,000 bbls/day in 2014 increasing to peak rate of 90,000 bbls/day in 2018
- Does not qualify for GRE



Projected revenues under production scenarios – at \$90 / barrel ANS

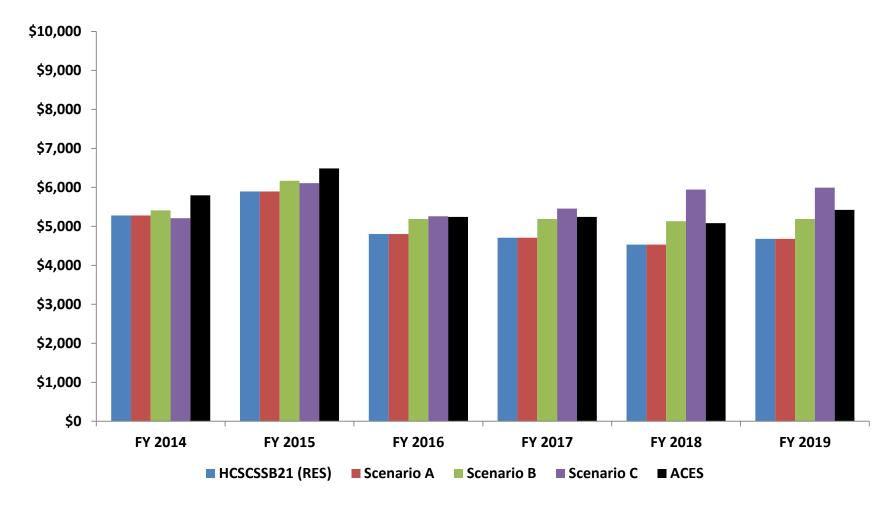






Projected revenues under production scenarios – at \$100 / barrel ANS

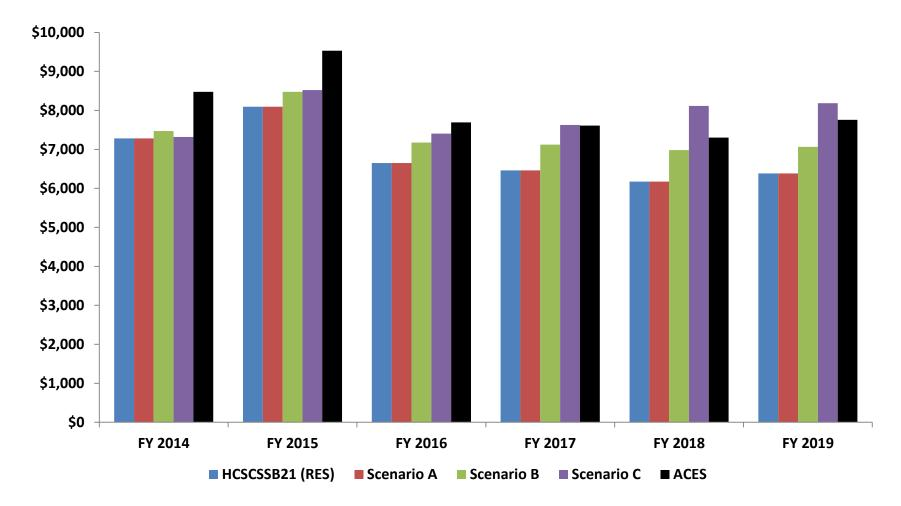






Projected revenues under production scenarios – at \$120 / barrel ANS

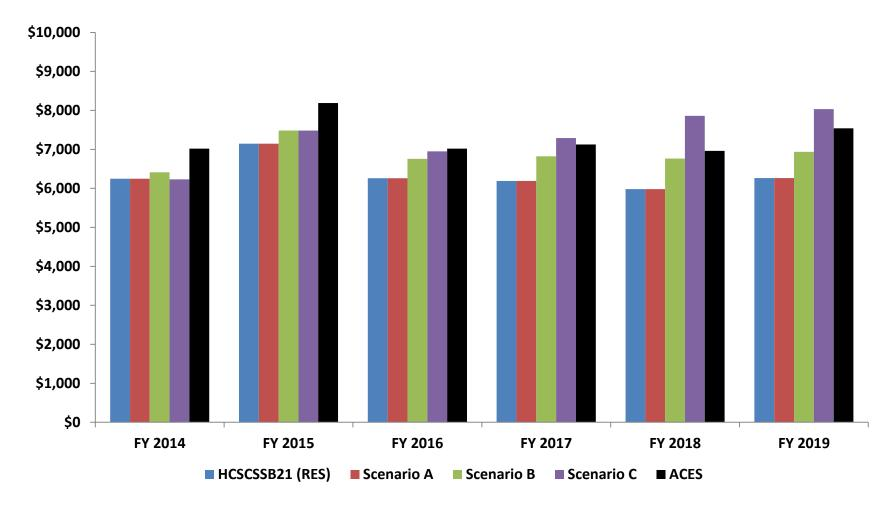






Projected revenues under production scenarios – at forecast ANS price









Thank You